



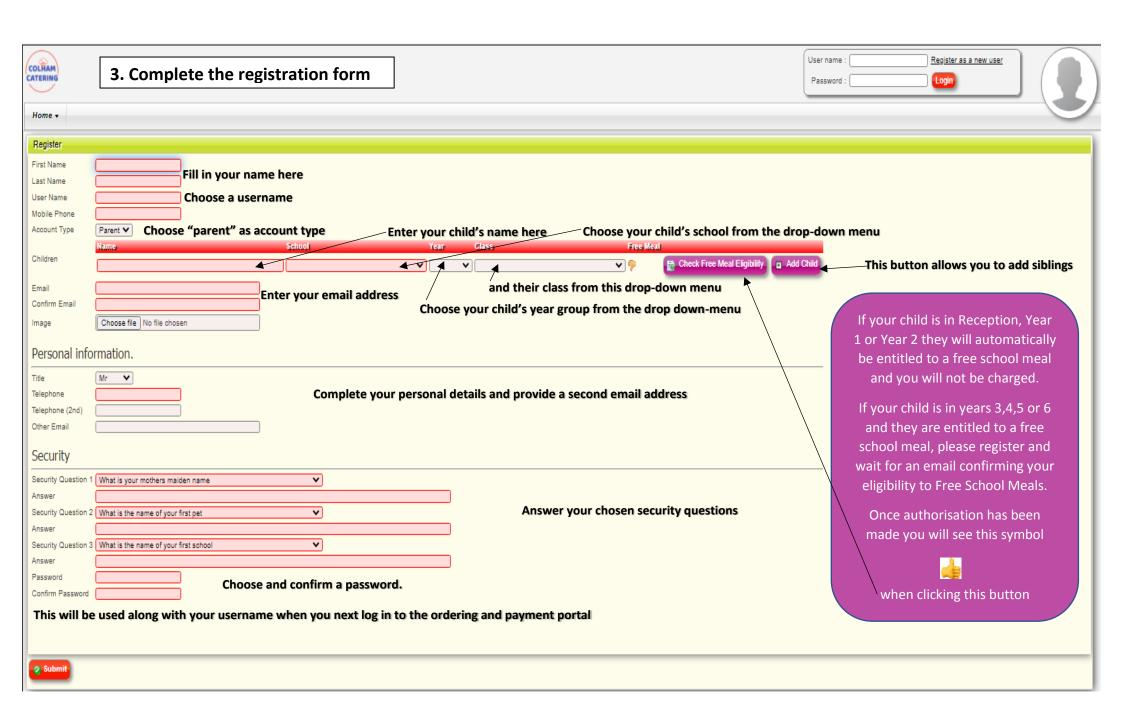
Colham Catering Plus Lunch Ordering & Payment Portal

1. Go to www.colhamcateringplus.co.uk



2. Click on "register as a new user"

Password:	Login







4. After submitting your registration form you can now credit your account

-Click the "top up" tab to take you to the card details page



Colham Catering

colhamcateringplus.co.uk/application/user/web/system-register-success.php

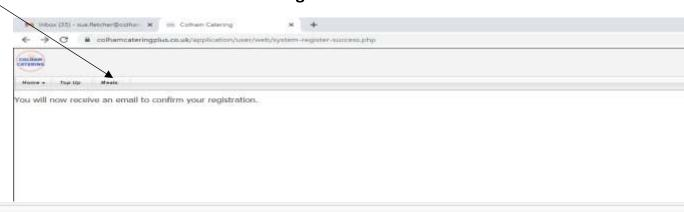
M Inbox (35) - sue fletcher@collect ×

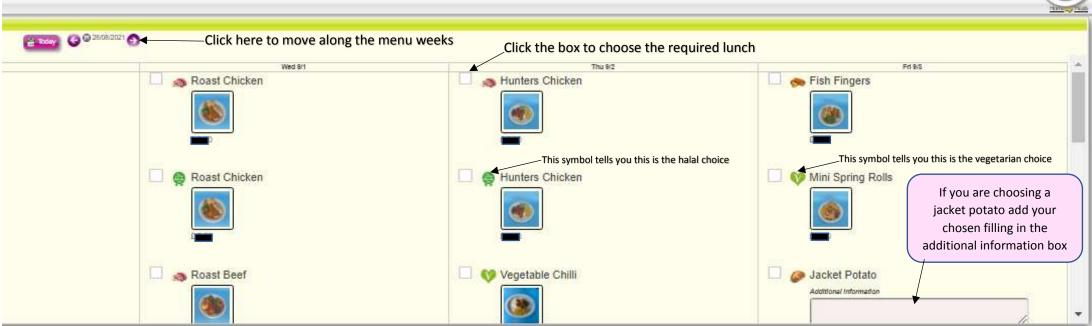
COLHAM



6. Click on the meals tab and start ordering lunches











Once you have ordered your meals you can see them listed in your order history by clicking on this calendar icon at the top of your home page, next to your name and your credit total.

Different devises show different views of these pages.

When using the ordering and payment portal, if possible, use a computer or laptop for the best experience.

When using a mobile phone, turn it to landscape orientation to ensure you see all parts of the form.

